
Safety Around

Your Safety Begins with You!



The AKC'S Safety Education Program for Children



Dear Educators:

Children and dogs go together like peanut butter and jelly. Children's best friends are often their family pets, and their first confidants and playmates may have four legs. Since dogs are an important aspect of children's lives, the American Kennel Club® believes every child should be taught how to behave safely around dogs.

The AKC® designed this activity booklet with safety as the top priority. This booklet contains games, mazes, puzzles, and coloring opportunities that encourage safe behavior around dogs. This booklet is designed for children of all ages. However, younger children may need you to read along with them as they complete the activities. Participating in the activities with children can only further their understanding of proper, safe behavior around dogs.

All dog owners should properly obedience train and socialize their dogs. From an early age, dogs should be well-socialized with other dogs and with a variety of people, including children. Trained, obedient, socialized dogs are less likely to growl, bite, or become threatened around small children.

Also, children who learn to treat all dogs with care, consideration, and respect and who learn how to steer clear of potentially dangerous situations will be safer around dogs.

This booklet and its accompanying DVD teach children how to greet a dog, how to respect a dog's space, how to avoid a stray dog, and what to do when they see a group of loose dogs.

Please show the "Safety Around Dogs, Your Safety Begins with You!" DVD; then use the activities in this booklet to reinforce the DVD's safety lessons.

You may copy each activity page as often as necessary or distribute individual copies of the booklet to children. After students complete the activity sheets, encourage them to fill in their names and color the certificate on the last page of the booklet for work well done.

Thank you for helping the AKC teach children how to be safe and enjoy dogs!

Sincerely,






Table of Contents

Inside Front Cover: Note from

the AKC

Page 1: How to Greet a Dog

Page 2: Megan Meets

a Mastiff

Page 3: Make Like a Tree

Page 4: What to Do if You See

a Lost Dog



Understanding What a Dog Is Trying to Tell You

Page 7: Respecting a Dog's Space

Page 8: Safety Word Game

Pages 9-10: Help Justin Find His Way Home from School

Pages 11-12: If a Group of Loose Dogs Approaches...


Pages 13-14: Tommy Learns

About Safety

Page 15: Safety Crossword

Inside Back Cover:

Certificate






5580 Centerview Drive Raleigh, NC 27606 Tel: 919-233-9767 www.akc.org

The American Kennel Club Mission Statement

The American Kennel Club is dedicated to upholding the integrity of its Registry, promoting the sport of purebred dogs and breeding for type and function. Founded in 1884, the AKC and its affiliated organizations advocate for the purebred dog as a family companion, advance canine health and well-being, work to protect the rights of all dog owners and promote responsible dog ownership.



How to Greet a Dog



- Always walk slowly to the dog's owner to ask if you can pet the dog.
- 2. It's important to receive permission before petting the dog. If the owner says "no," politely accept the answer, and don't pet the dog.
- If the owner says "yes," curl your hand into a closed fist with the back of your hand facing upward. Extend your hand slowly to the dog.
- 4. Allow the dog to sniff the back of your hand. We recognize people on sight; dogs recognize people by scent. Dogs sniff people to learn their scent.
- **5.** After the dog has sniffed your hand and has become familiar with you, pet it gently under the chin or on the chest.



Megan Meets a Mastiff

egan and her mom are walking in the park near their home. As they round a corner on the trail, Megan spots a very large dog walking on a leash with its owner. The dog has floppy black ears and is about as tall as Megan. Megan wants to pet the dog.

1. What should she do?

- A. run up to the dog screaming excitedly
- B. approach the owner and dog slowly, and politely ask if she may pet the dog
- C. immediately begin patting the dog on the head

Mr. Morrison, the dog's owner, introduces Megan to his dog.

"His name is Mighty, and he is a Mastiff," says Mr. Morrison. "The Mastiff is one of the largest breeds of purebred dogs."

"Gosh," says Megan. "He is very big. May I pet him?"

"Yes," says Mr. Morrison. "Mighty is friendly. But you have to pet him correctly."

2. What should Megan do first?

- A. curl her hand into a fist, and slowly offer the back of her hand to the dog
- B. wave her hands in front of Mighty, and call his name
- C. jump up and down to get Mighty's attention

"That's good," says Mr. Morrison after Megan gently offered her hand to Mighty. "You followed the proper first step in greeting a dog."

Mighty sniffs Megan's hand. Now she is ready to pet Mighty. Mr. Morrison asks Mighty to sit, and the Mastiff obeys immediately. Mighty waits quietly for Megan to pet him.

3. Where should Megan pet Mighty?

- A. on the tail
- **B.** under the chin or on the chest
- **C.** under his tummy

"Thank you Mr. Morrison," says Megan as she gently rubs Mighty's chin. "He's really sweet."

Mighty wags his tail while Megan pets him. After a few minutes, Mr. Morrison asks Mighty to stand, and the two continue along the trail.

"Gosh, that was fun. I've never petted a dog as big as Mighty before," says Megan. She takes her mother's hand, and they finish their walk.





Make Like a Tree

"Make like a tree." This safety tip could prevent injury if you encounter a threatening or a loose dog. A dog should be kept on a leash when it is out in a public place. However, you may see a dog wandering loose without an owner.

Never approach or pet a loose dog or a dog without an owner. But a loose dog may approach you. In that case, don't

run away, and don't yell or make loud noises.

If a loose dog approaches:

- Stand very still like a tree.
- Cross your arms over your chest, as if you are giving yourself a great big hug. (This shape forms the trunk of your tree.)
- Look away from the dog. Dogs think direct eye contact is a challenge for power and control. You do not want to challenge the dog. You want the dog to go away.

Et En En **Color this** picture.

| in each of the sentences below. | |
|--|----------------------|
| ■ • If you see a dog you don't know, stand very still like a | (ERTE) and |
| (SROSE) your arms over your chest. | |
| 2. Look(YWAA) from loose dogs. | |
| 3. When a dog is out for a walk, it should be on a | (HASEL) |
| 4. If you see a stray dog in your neighborhood, tell an | (TULDA) immediately. |
| 5. Before petting a dog you don't know, always ask the owner for | (SERPMISONI) |

ANSWERS

adult, 5. permission.

www.akc.org



What to Do if You See a Lost Dog

f you were playing outside and saw a dog you didn't know wandering in the neighborhood, what would you do? Draw a line connecting the paw-print trail to learn how you can stay safe, and help a lost dog find its way home.


The state of the s

Tell an adult about the dog.

Never run to or away from a dog you don't know. Stand still, then slowly and quietly back away from the dog.

> If the dog is friendly, the adult can check for its ID tags and call the dog's owner.


If the dog doesn't have identification, ask the adult to call area vets and the animal shelter to help find the dog's owner. If the dog has a microchip, the vet or shelter can use a scanner to find the chip and the dog's home.



If the dog
is not friendly,
stay away from it,
and ask the adult
to call an animal
control officer.



Understanding What a Dog Is Trying to Tell You



dog's body language communicates how the dog feels. Learning to read body language will help you determine if the dog is in a friendly mood or should be left alone.


A relaxed dog usually holds its head up. Its tail may be down and may wag back and forth. Its ears are neither back nor forward. Its hair will lie smooth along its back. Its mouth and lips are relaxed, which can appear like the dog is "smiling." You may also be able to see its tongue.

On the other hand, sometimes a dog is not feeling friendly or relaxed. Look for a certain type of body language that warns you to keep your distance.

A threatening dog may have a wrinkled nose that draws back to reveal its teeth. The hair along the back of its neck may be raised, forming a long column along the spine. Its ears may lie back, and its body may appear tense and cocked. The dog may also growl or snarl. Try to avoid any dog displaying any of these signs or acting in a threatening manner.



Can you tell which dog is in a friendly mood? Circle the letters of your answers below.





Respecting a Dog's Space

ogs are usually territorial. That means a dog is likely to protect the space he feels is his. When a dog is in a car, the car is his space. When a dog is behind a fence, the yard is his space. And when a dog is tied out in a yard, the area around him is his space.

If you invade that space by reaching your arm through a car window or a fence, the dog may think you are a threat. The dog may growl, show its teeth, or worse, try to bite you.

When a dog is inside a car, behind a fence or tied out in a yard, leave the dog alone. Even if the dog looks friendly and is wagging its tail, don't approach it.

Choose the word that best fits the sentence. Next, place the circled letters in the correct order to read what Bailey is trying to tell you.

GROWL DOG THREAT PROTECT
RESPECT SPACE FENCE ALONE

| ILDI EC | I STAGE TENGE ALVEE | | |
|---|---|--|--|
| • Don't reach through a | to pet a dog. | | |
| 2 • You should always | a dog's territory. | | |
| 3. A dog may | at you if you reach your arm through a car window. | | |
| 4. If you see a tie | | | |
| 5. Dogs naturally | their yards. | | |
| 6. If a dog is wagging its tail at | you, but is still behind a fence, you should leave it | | |
| 7 • A dog's | is its territory. | | |
| 8. A dog may think you are a _ | if you reach through a fence to pet it. | | |
| Solve this puzzle by pletters in the correct Bailey the Beagle says: 66 E | order. B_ S_F_ | | |
| NSWERS | | | |
| iley the Beagle says:"Be Safe Around Dogs." | | | |

www.akc.org

5. protect, 6. alone, 7. space, 8. threat

I. fence, 2. respect, 3. growl, 4. dog,



Safety Word Game

Try to find the hidden words. Words can be backward or diagonal too. Good luck!

Hidden words: SPACE, RESPECT, DOG, GROWL, GAZE, PROTECT, INVADE



ANSWERS

B C I N A V D E N D M

B L C E L O B B 2 D B

C D X L C O D M V C

S K V D C B O M V C

B C N E L O C V Z B C

C D I W I I N O C D M

L O C D V C E O D B I

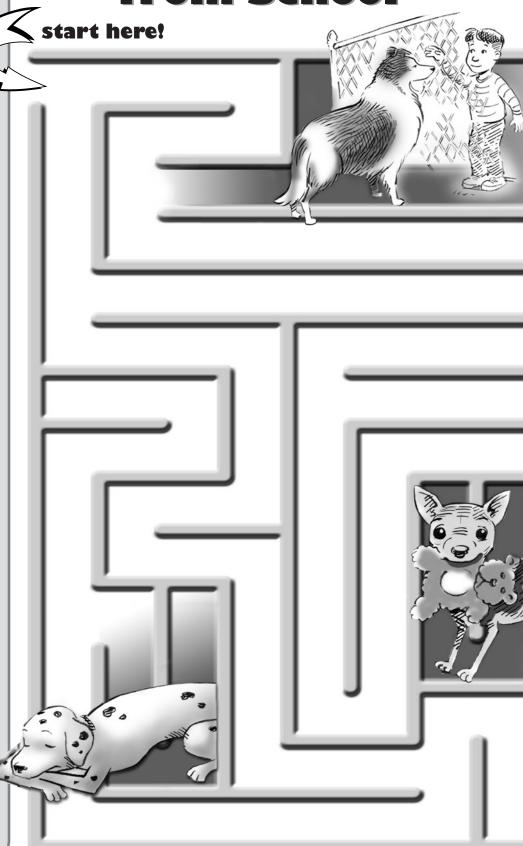
www.akc.org

Keep the following rules in mind when you are walking through your neighborhood or any other time you may encounter dogs.

- Respect a dog's space.
 Keep your hands away
 from a dog's fence. A
 dog considers its yard
 personal property and may
 growl or bite to protect it.
- The same rule applies to a car. Don't reach through a car window to pet a dog. A dog considers its car personal property and may bite to protect its territory.
- If you should see two dogs fighting, don't reach your hand between them to try to separate them. Find an adult to help. Even if one of the dogs is yours, always find an adult to help. You could become seriously injured if you try to separate the dogs yourself.
- "Let sleeping dogs lie" is a good rule to follow. That goes for a dog that is eating or drinking as well.
- Be cautious around a mother dog with her puppies. She will be naturally protective.
- A dog likes its toys and may not like it if you try to take one away. If a dog will not drop a toy from its mouth on command, ask an adult for help.




Help Justin Find His Way Hom from School



Justin is walking home from school. He needs to sidestep danger and arrive home safely.

Look closely at this maze. There are several situations Justin should avoid because they could lead to dog bites. Take a pen or pencil, and help Justin find his way home safely.



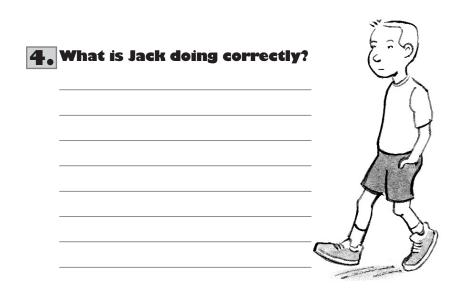
f you see a group of loose dogs running toward you, you may be scared and even cry, but stay calm, and try to get away from the dogs. Do not stare at the dogs or throw things at them. Take something you have with you, such as a book from your backpack or a hat. Toss the object away from you and away from the dogs. This should attract their attention toward the object — and away from you. The dogs should move toward the thrown object to sniff and investigate it. This will give you a chance to slowly turn and walk away.


Look at the pictures below. Answer the questions on the lines next to the pictures.

| | | What is Jack doing wrong? |
|--|----|---------------------------|
| | 2. | What is Jack doing wrong? |
| | - | www.akc.org |

Dogs Approaches . . .

| 3. What is Jack doing correctly? | |
|----------------------------------|--|
| | |





ANSWERS

and draw their attention. 4. Once the dogs are interested in the hat instead of Jack, he correctly walks away with his hands in his pockets.

3. Jack is tossing his baseball cap away from him and away from the dogs. This could distract the dogs

2. Jack is throwing rocks at the dogs. This could make them angry, and they could try to bite Jack.

I. Jack is staring directly at the group of dogs. The dogs may see this as a challenge to a fight.



Tommy Learns

Unscramble the words below, and help Aunt Sally teach Tommy about safety.

Tommy visits his Aunt Sally a few times a year. Aunt Sally has a little dog named Tickles. Since Tommy doesn't visit Aunt Sally every weekend, sometimes she needs to remind him how to play safely with Tickles.

n Saturday Tickles and Tommy are playing in Aunt Sally's backyard. Aunt Sally is trimming her hedges while Tommy throws a bright red

_____ (ALLB) and

Tickles fetches it. After the third throw,

(LESTKGI) lies down and starts chewing on the ball.

Tommy wants to keep playing, so he reaches toward Tickles'

(HUOTM).

"Stop," says Aunt Sally. "Tickles does not know you very well, and she might feel threatened by you reaching for the ball in her mouth."

"Gosh," says Tommy, "I hadn't thought about that. How should I get the _____

(LBAL)?" Aunt Sally walks over to Tickles and commands her dog to





About Safety

Tickles releases the ball instantly.

"OK," says Tommy. "I see now that I shouldn't take a toy away from a dog I don't know very well."

"Right," says Aunt Sally, scratching Tickles behind the ears.

ater that afternoon Aunt Sally

(DEFES)

(TEP)

Tickles. She puts dry food in a

(HDIS) and calls her dog.

Tickles comes running, and soon her nose is buried in the bowl. Tommy walks into the kitchen, sees Tickles and reaches down to _____

her. "Wait a minute," says Aunt Sally. "It's best not to disturb Tickles while she is eating. She may get upset."

Tommy sits down at the table where his Aunt Sally is tossing a salad for their

dinner.



"Can I play with Tickles after she is finished _____ (NGITAE)?" asks

Tommy. Aunt Sally pats his hand.

"Of course, dear," she says. "Once Tickles is finished she will be happy to ______ (YAPL) with you."

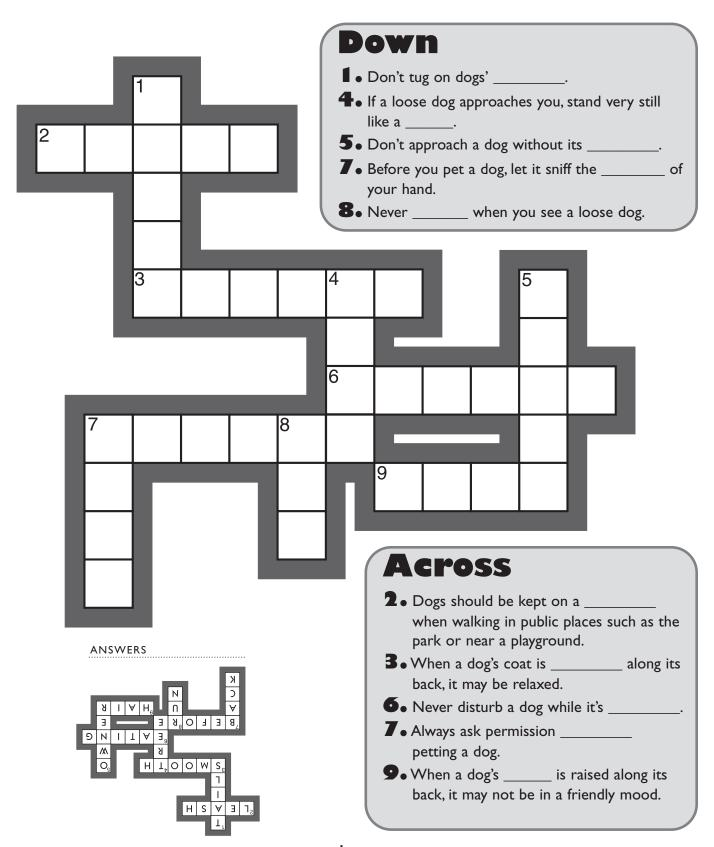



Remember: Dogs are protective of their food dishes and may become upset or feel threatened if you try to pet them. Wait for a dog to finish eating, drinking, or sleeping before you pet or play with it.



Safety Crossword

Use the clues to complete the crossword below.







AMERICAN KENNEL CLUBSM

The American Kennel Club 5580 Centerview Drive Raleigh, NC 27606 (919) 233-9767 info@akc.org

The information contained herein is a general guide and provided to offer suggestions to children for safety around dogs. Because all animals, including dogs, may be unpredictable and have individual characteristics and traits, AKC cannot and does not warrant that following these suggestions will prevent injury or harm. Therefore, AKC disclaims responsibility for any event resulting from the use or misuse of the information contained herein.